FloPlast building the future

Product Catalogue August 2015











FloPlast





FIDPLES are an established market leader in the manufacture and supply of plastic building and plumbing systems in the UK.

The company's specialist areas are PVC-UE Roofline, Window & Cladding, Rainwate r, Soil & Waste, Underground Drainage, MDPE systems & Hot & Cold Plumbing systems.

FloPlast place a heavy emphasis on product design with many innovative features to its products making them practical both to install and in their functionality. The company has invested heavily in its infrastructure to ensure that its products are manufactured and supplied to its customers on a cost effective basis.

With competitive pricing and an extensive range of high quality products, **FloPlast** endeavour to provide an excellent service to both stockist and end user alike.

2 FloPlast Ltd www.floplast.co.uk

Contents

PVC-UE Roofline, Window and Cladding Systems	Page
Introduction	4
Fascia, soffit & window boards	4
Roofline trims	6
Window system trims	7
Cladding systems & fixings	7
Woodgrain	8

Rainwater Systems	Page
Introduction	10
Ancillaries / Spares	10
Half Round 112mm gutter	11
Square Line 114mm gutter	11
Niagara® Ogee 110mm gutter	12
Hi-Cap 115mm gutter	12
65mm Square, 68mm & 80mm Round downpipe	13
Minifio Half Round 76mm gutter & 50mm downpipe	14
Xtrafio Semi-Elliptical 170mm gutter & 110mm Round downpipe	14
Anthracite Hi-Cap 115mm gutter & 68mm downpipe	15

"Cast Iron" Style Rainwater Systems	Page
Half Round 112mm gutter	16
Hi-Cap 115mm gutter	16
Niagara® Ogee 110mm gutter	16
68mm Round downpipe & spares	17
65mm Square downpipe & spares	17
Motifs for Hoppers & Fittings	17

Rainwater Harvesting	Page
StormSaver Rainwater Harvesting system	18
EcoFlo: Water Butts & Rainwater Diverters	19

Soil & Waste Systems	Page
ntroduction	20
ir Admittance Valves	20
ncillaries	20
BS Solvent Weld waste	21
olypropylene Push-Fit waste	21
nicom Compression waste	22
hrome Unicom Compression waste	22
Vaste Traps	23
Overflow waste	24
10mm Solvent Soil	24
10mm Ring Seal Soil	25
10mm "Cast Iron" Style Ring Seal Soil	26
oil-WC Pan Connectors	26
flexiflo Connectors	26

Underground Drainage Systems	Page
Introduction/ GroundGuard / Land Drainage	27
110mm drainage	28
160mm drainage	32
FloDrain Channel Drainage	33

Blue MDPE pipe	34
Compression fittings	34
Hot & Cold Plumbing Systems	Page
FloFit Hot & Cold pipe 10/15/22mm	35

Page

35

For CE DOP's (Declaration of Performance), please refer to our website at www.floplast.co.uk

FloFit Hot & Cold fittings 10/15/22mm

www.floplast.co.uk FloPlast Ltd 3

MDPE Systems

Introduction to PVC-UE Roofline, Window & Cladding Systems BS 7619:2010

FloPlast Roofline, Window & Cladding extrusions are manufactured on state of the art machinery and extrusion die's at the group's Cork plant, which has over 40 years extrusion experience.

FloPlast boards offer a complete maintenance free solution to both Roofline and Window Systems construction. The tough impermeable outer skin of FloPlast foam boards provides year round protection from both weather and insect infestation. The system comes with a 20 year white and a 10 year woodgrain performance and Colour Guarantee.






Both the Roof Trim and Cladding Systems have been assessed and achieved Agrément Certification as follows:-





A range of these products are also available with a laminated woodgrain finish, please see pages 6 & 7.

Roofline & Window Systems







Size

Universal Board - 9mm

Product

Suitable as fascia (refurbishment - install over timber support), window board or reveal liner.

Double Leg:	U350 U450	350mm 450mm
Single Leg:	U100	100mm
	U150	150mm
	U175	175mm
	U200	200mm
	U225	225mm
	U250	250mm
	U275	275mm
	U300	300mm

NEW Square Edge Universal Board - 9mm Suitable as fascia (refurbishment - install over timber support), window board or reveal liner.

Single Leg:	L150	150mm
	L175	175mm
	L200	200mm
	L225	225mm
	L250	250mm
Double Leg:	L400	400mm

Hockey Window Board - 9mm

Suitable as fascia (refurbishment - install over timber support).

Double Round Leg:	K400	400mm
Single Round Edge:	K150	150mm
	K175	175mm
	K200	200mm
	K225	225mm
	K250	250mm

Ogee Fascia Board - 10mm

Suitable as fascia (refurbishment - install over timber support).

Double Leg:	O404	404mm
Single Leg:	O150	150mm
	O175 O200	175mm 200mm
	O225 O250	225mm 250mm





Mammoth Board - 18mm Suitable as fascia (replacement/new build install direct to rafters), window board or reveal liner.		
Double Leg:	M404	404mm
Single Leg:	M150	150mm
	M175	1 <i>75</i> mm
	M200	200mm
	M225	225mm
	M250	250mm
	M300	300mm
Mammoth Bullnose Board - 16mm Suitable as fascia (replacement/new build, install direct to rafters).		
Double Round Edge:	B400	400mm
Single Round Edge:	B150	150mm
	B175	1 <i>75</i> mm
	B200	200mm
	B225	225mm
** 1. Martin	B250	250mm
Ogee Mammoth Board - 18mm Suitable as fascia (replacement/new build, install direct to rafters).		
Double Leg:	G454	454mm

Product	Code	Size
Multi-Purpose Board - 10mm		
Double Round Edge:		
	S304	304mm
	S404	404mm
(S600-9mm)	S600	600mm
Single Round Edge:	\$100	100mm
	S150 S175	150mm 175mm
	S200	200mm
	S225	225mm
	S250	250mm
	S500	500mm
Hollow Soffit/Trims To be used as a soffit only.		
Hollow Soffit:	H300	300mm
Hollow Soffit trims:	HJ	'J'
	HH	'H'
	HF	'F'
Vented Board - 10mm		
Vented Soffit:	V100	100mm
	V150	150mm
(Many)	V175 V200	175mm 200mm
(11/1/2)	V200 V225	200mm 225mm
	V250	250mm
	V304	304mm
	V404	404mm
	V500	500mm
	V600	600mm
Double Vented Soffit:	DV175	1 <i>75</i> mm
Allum.	DV200	200mm
	DV250	250mm 304mm
	DV304 DV404	304mm 404mm
Vented soffit with a double row of vents is available to special order	D V 404	404IIIII



Single Edge:

Product

Scan with your smart phone for more information.

G150

G175

G200

G225

G250

G300

150mm

175mm

200mm

225mm

250mm

300mm

All boards and trims are manufactured in 5 metre lengths unless otherwise stated

Product	Code	Size
Box End Board:		
Universal Board	UB450	450mm
Mammoth Board	UB450 MB404	404mm
Ogee Mammoth Board	GB454	454mm

Roofline Trims





Product	Code	Size
In-Line Joints:		
	RT1	300x42mm Leg
	RT2**	500x35mm Leg
	RT3#	500x42mm Leg
Corner Joints:		
	RT4	300x42mm Leg
	RT5**	500x35mm Leg
	RT6#	500x42mm Leg
	RT7	300x42mm Leg Internal Corner
	RT10	300×42mm Leg External Corner 135°

^{**}Double ended joint - cut to 2 sizes as required. To be used with Mammoth Board.

[#]Double ended joint - cut to 2 sizes as required. To be used with Universal Board.

NEW Square In-	Line	Joints:
-----------------------	------	---------

RT16	300x42mm Leg
RT13	300x42mm Leg
RT18	300×42mm Leg Internal Corner
RT11 RT12*	300x50mm 500x50mm
	RT13 RT18

Doubl	e ended	ogee	loint -	cut to	Z sizes	as required.

Ogee Corner Joints

RT14	300x50x50mm
RT1 <i>5</i> *	500x50x50mm
RT1 <i>7</i>	300×42mm leg Ogee Internal Corner

^{*}Double Ended Ogee Joint - cut to 2 sizes as required.

Ogee Box End Cover	Ogee	Box	End	Cover
--------------------	------	-----	-----	-------

	RT19	404x60mm
--	------	----------

All boards and trims are manufactured in 5 metre lengths unless otherwise stated

	- TTIME
Product	Code
In-Line Jointing Trim:	
	RT20
Edge Capping Trims:	
	RT21

n 1 .	6 L	c:
Product	Code	Size
Hockey Board In-line Joint:		
	RT8	300mm
Hockey Board Corner Joint:		
	RT9	300mm
Bargeboard Moulding Trim:		
	RT22	500mm
Finials:		
	RT23	340mm
	RT29	900mm
Disc Soffit Ventilator:		
	RT25	

Product	Code
Soffit Ventilator:	
* The state of the	RT24
Soffit Ventilator with Mesh:	
	RT27

Product	Code	Size	
Over Fascia Ventilation & Eaves protection system			
Over Fascia Ventilation:	OFV10	10mm	
Eaves Protection System:	EPS		

Window Systems All boards and trims are manufactured in 5 metre lengths unless otherwise stated





Product	Code	Size	
Architrave-Pencil Round:			
	WT1	45x6mm	
	WT2	65x6mm	
	WT3	95x6mm	
D Section:			
	WT4	28x6mm	
Edge Fillet:			
	WT5	20mm	
Quadrant:			
	WT6	12mm	
	WT7	19mm	
Square:			
	WT8	15x13mm	
Hockey Board End Mouldings:			
	WT16	300mm	

The state of the s		White
Product	Code	Size
Board End Mouldings:		
	WT14	42x50mm (pair)
	WT15	42x315mm (1 Item)
Window Board Channel:		
	RT21	10x5mm
Angle:		
	WT30	100x80mm 90° Hollow
	WT31	25x25mm 90° Rigid
	WT32	50x50mm 90° Rigid
	WT36	25x25mm Flexi
	WT37	35x35mm Flexi
	WT38	75x75mm Flexi

Cladding Systems BS EN 13245-2: 2008 Attestation Level 4







Product	Code
150mm Shiplap Cladding:	
	C150
100mm V Joint Cladding:	
-11	C100
Top Edge Trim (two part):	
	CT1
Starter Trim:	
	CT2
Universal Channel:	
	СТ3

STEP ADDITION OF THE PARTY OF T	White
Product	Code
Drip Trim:	
	CT4
Internal/External Corner (two part):	
-1	CT5
Centre Joint Trim:	
	CT7
150mm Butt Joint Trim:	
	СТ8

All boards and trims are manufactured in 5 metre lengths unless otherwise stated.

FIXINGS A4 Stainless Steel Pins/Nails with white plastic heads



Product	Code	
FloTop Pins box (250):		
	FP30 (30mm) FP40 (40mm)	

Product	Code	
FloTop Nails box (100):		
	FN50 (50mm) FN65 (65mm)	

Product	Code		
Clad Pins box (250):			
/	CP30 (30mm) CP50 (50mm)		







When ordering please add foil reference to code required, e.g. U150 WG

Woodgrain PVC-UE Roofline All boards and trims are manufactured in 5 metre lengths unless otherwise stated

0		
Product	Code	Size
Universal Board:		
	U150	150mm
	U175	1 <i>75</i> mm
	U200	200mm
	U225	225mm
	U250	250mm
(B. 11.1.)	U300	300mm
(Double leg)	U450	450mm
Mammoth Board:		
	M150	150mm
	M175	1 <i>75</i> mm
	M200	200mm
	M225	225mm
	M250	250mm
(Double leg)	M404	404mm
Multi-Purpose Board:		
	S100	100mm
	S150	150mm
	S175	1 <i>75</i> mm
	S200	200mm
	S225	225mm
	S250	250mm
	S304	304mm
	S404	404mm
Hollow Soffit:		
	H300	300mm

-				
Product	oduct Code Siz			
Hollow Soffit Trims:				
	HJ	′J′		
	HH	′H′		
	HF	'F'		
Vented Soffit:				
	V150	150mm		
	V175	1 <i>75</i> mm		
THE STATE OF THE S	V200	200mm		
	V225	225mm		
	V250	250mm		
	V304	304mm		
	V404	404mm		
Double Vented Soffit:				
	DV175	1 <i>75</i> mm		
	DV200	200mm		
	DV250	250mm		
Vented soffit with a double row of vents is available to	DV304	304mm		
special order.	DV404	404mm		
Box End Board:				
Universal Board	UB450	450mm		
Mammoth Board	MB404	404mm		

Woodgrain Roofline Trims All boards and trims are manufactured in 5 metre lengths unless otherwise stated

300x42mm Leg

r roodgram koo		TITITIO AIIDO
Product	Code	Size
In-Line Joints		
	RT1 RT2#	300x42mm Leg 500x35mm Leg
Corner Joints		
	RT4 RT5#	300x42mm Leg 500x35mm Leg
#Double ended joint - cut to 2 sizes as required. To be used with Mammoth Board.		
Internal Corner		·

Product	Code	Size
Finial:		
	RT23	340mm

Product	Code
In-Line Jointing Trim:	
	RT20







When ordering please add foil reference to code required, e.g. WT1 WG

Woodgrain Window Systems All boards and trims are manufactured in 5 metre lengths unless otherwise stated

Product	Code	Size		
Architrave-Pencil Round:				
The state of the s	WT1 WT2 WT3	45x6mm 65x6mm 95x6mm		
D Section:				
Marie Contract of the Contract	WT4	28x6mm		
Edge Fillet:				
The second secon	WT5	20mm		
Quadrant:				
Trees -	WT6 WT7	12mm 19mm		
Square:				
OF STREET	WT8	15x13mm		

Product	Code	Size
Angle:		
	WT30	100x80mm 90° Hollow
	WT31	25x25mm 90° Rigid
	WT32	50x50mm 90° Rigid
	WT36	25x25mm Flexi
A SERVICE OF THE PARTY OF THE P	WT37	35x35mm Flexi
Board End Mouldings:		
	WT14	42x50mm (pair)
	WT15	42x315mm (1 Item)

Woodgrain Cladding Systems All boards and trims are manufactured in 5 metre lengths unless otherwise stated B5 EN 13245-2: 2008 Attestation Level 4



O	/
Product	Code
150mm Shiplap Cladding:	
-	C150
100mm V Joint Cladding:	
	C100
Top Edge Trim (two part):	
The state of the s	CT1
Starter trim:	
	CT2
Universal Channel:	
	CT3

Code

Product	Code
Drip Trim:	
	CT4
Internal/External Corner (two part):	
(external corner foiled)	CT5
(Internal corner foiled)	CT6
Centre Joint Trim:	
	СТ7
150mm Butt Joint Trim:	
-	СТ8

Woodgrain Fixings A4 Stainless Steel Pins/Nails. When ordering please add foil reference to code required, e.g. FP30 BR

Product	Code
FloTop Nails box (100):	
	FN50 (50mm)

FN65 (65mm)

Product	Code
Clad Pins box (250):	
	CP30 (30mm) CP50 (50mm)

Product

FloTop Pins box (250):

www.floplast.co.uk

Rainwater Systems

Introduction to Rainwater Systems

FloPlast Rainwater Systems offer a wide choice of profile design, both traditional and modern, in a range of colours to suit all tastes and applications.

FloPlast Rainwater Systems come with a 10 Year Performance and Colour Guarantee on the black, white, and brown ranges and 20 years for the "Cast Iron" style systems.

Register online - www.floplast.co.uk



Scan with your smart phone to watch our Rainwater installation video





Ancillaries / Spares

Product	Code	
Universal Rainwater Adaptor		
Connects to 110mm drainage	D96	
Universal Rise & Fall Bracket		
7	RF1	
Rafter Bracket Top Fix		
	RR1	
Rafter Bracket Side Fix		
F	RR2	
GutterBrush (black)		
Debris eliminator (4m)	GB4	
NEW GutterBrush (white)		
Debris eliminator (4m)	GB4	

Code

RRS1


RRSS1

Round

Square

Product	Code	
FloGuard: Leaf Protection System 5m Pack		
Control of the Contro	FG1	
Balloon: Leaf Protection System		
(Outlet Guard)	OG1	
DrainGuard (Black)		
Fits round and square downpipe	DG1	
Snow/Tile Guard - 2m		
	SG1	
Snow / Tile Guard Bracket		
4	SG2	
8mm Universal Fascia Bracket	Spacer	
(Black/white only)		

Suitable for Half Round, Square Line, Niagara Ogee and Hi-Cap gutters only		RS9	
Produc			Code
Spare C	Sutter Seals		
V	1	Niagara	RRNS1
/		Ні-Сар	RRHS1







10 Rainwater Systems

Product

Spare Gutter Seals

Rainwater Systems

Half Round 112mm Rainwater System 85 EN 607:2004, 85 EN 12200-1:2000, 85 EN 1462:2004

For optimum performance of Half Round gutter systems we recommend the use of FloPlast 68mm Round downpipe system.

112mm Gutter & Fittings

Product		Code
Gutter		
	2m	RG2
	3m	RG3
	4m	RG4
90° Angle		
		RA1
135° Angle		
		RA2
		10-12
Adjustable Angle 50° - 156°		
		RA3*
		KAS
Angle - Any Degree		
		RA9#
		K/49"

Product		Code
Running Outlet		
		RO1
Stopend Outlet		
		RO2
Stopend -		
	External	RE1
	Internal	RE2
Fascia Bracket		
U		RK1
Union Bracket		
		RU1



^{*}Not available in grey

White Black Brown Caramel

Square Line 114mm Rainwater System 85 81 607:2004, 85 81 12200-1:2000, 85 81 1462:2004

For optimum performance of Square Line gutter systems we recommend the use of FloPlast 65mm Square downpipe system.

114mm Gutter & Fittings

Product		Code
Gutter 2m / 3m / 4m		
2	2m	RGS2*
3	ßm	RGS3*
4	lm	RGS4
90° Angle		
		RAS1
135° Angle		
		RAS2
Adjustable Angle 50° - 156°		
L. Line		RAS3**
Angle - Any Degree		
		RAS9#

Froduci	Code
Running Outlet	
	ROS1
Stopend Outlet	
	ROS2
Stopends	
External	RES1
Internal	RES2
Fascia Bracket	
	RKS1
Union Bracket	
	RUS1



^{*}Not available in caramel

Gutter & pipe code reference numbers refer to length of run : 2 metres, 2.5 metres, 4 metres & 5.5 metres. Important when ordering: To indicate the product colour(s) required, the following code suffixes should be used: B-Black, BR-Brown, W-White, G-Grey, C-Caramel.

www.floplast.co.uk Rainwater Systems

^{**}Not available in brown

Niagara® Ogee 110mm Rainwater System B5 EN 607:2004, B5 EN 12200-1:2000, B5 EN 1462:2004

For optimum performance of Niagara gutter systems we recommend the use of FloPlast 65mm Square Line & 80mm Round downpipe systems.

110mm Gutter & Fittings

	•	
Product		Code
Gutter		
4m		RGN4
90° Angle		
	Internal	RAN1
V	External	RAN2
135° Angle		
	Internal	RAN3
	External	RAN4
Angle - Any Degree		
		RAN9#
Running Outlet		
Multi Outlet		RON1*
80mm Round		RON4**
	_	

Product		Code
Stopend Outlets - 65mm S	Square	
P	L/H	RON2*
	R/H	RON3*
Stopend Outlets - 80mm I	Round	
	L/H	RON5**
	R/H	RON6**
Stopends - External:		
1	L/H	REN1
	R/H	REN2
Stopends - Internal:		
	L/H	REN3
1	R/H	REN4
Union Bracket		
		RUN1



#FloPlast will fabricate any non-standard angle to special order.
*Not available in sand.

Niagara to Square Line Gutter Adaptors

R/H

RNS3***

RNS4**

- **Not available in caramel.
- ***Products not available in caramel or sand.

Hi-Cap 115mm Rainwater System 85 EN 607:2004, 85 EN 12200-1:2000, 85 EN 1462:2004

For optimum performance of Hi-Cap gutter systems we recommend the use of FloPlast 68mm & 80mm Round downpipe systems.

115mm Gutter & Fittings

Product		Code
Gutter - 4m		
4m		RGH4
Angle		
	90°	RAH1
	135°	RAH2
	any degree	RAH9#
Running Outlet		
-	68mm	ROH1*
	80mm	ROH4

Product		Code
Stopend		
	External	REH1
	Internal	REH2
Fascia Bracket		
U		RKH1
-	Top Hung	RKH2**
Union Bracket		
•		RUH1



Spare gutter clip

RRHC1

*FloPlast will fabricate any non-standard angle to special order.
*Not available in sand

- **Not available in brown or grey
- ***Products not available in sand or grey

Gutter & pipe code reference numbers refer to length of run : 2 metres, 2.5 metres, 4 metres & 5.5 metres. Important when ordering:- To indicate the product colour(s) required, the following code suffixes should be used: B-Black. BR-Brown, W-White, G-Grev. C-Caramel. S-Sand.

Floating RUH2**

Rainwater Systems

65mm Square Downpipe & Fittings 85 BN 12200-1:2000











	l l	
Product		Code
Pipe		
	2.5m	RPS2.5
The same of	4m	RPS4
	5.5m	RPS5.5
Offset Bend		
3	92 ½°	RBS1
	11 2 ½°	RBS2
1	Adj. Offset Bend	RBS5
Shoe		
1		RBS3
	(With fixing lugs)	RBS4*

p.p.	J LN 12200 1.
Product	Code
Pipe Clips	
V	RCS1
Flush	RCS2#
Single Fix	RCS3#
(With fixing lugs)	RCS4**
Pipe Sockets	
	RSS1
(With fixing lugs)	RSS2***
67½° Branch	
4	RYS1

U.	•	NA 201316	White	Black	Brown	Caramel
	Product					Code
	Square	Acce	ss Pipe			
						RXS1#
Ì	Sq/Rd D)own	pipe A	daptor		
	1	68m	ects to m round ppipe Syste	m.		RDS2#
Ì	Hopper					
	Ŧ	1				RHS1##

*Not available in caramel

#Connects to 65mm square & 68mm round downpipe.

68mm Round Downpipe & Fittings 85 EN 12200-1:2000



			RY
Not available in caramel			

Product		Code
Shoes		
3		RB3
4	(With fixing lugs)	RB4*
Pipe Clips:		
~		RC1
O	Single Fix	RC3#
20	(With fixing Lugs)	RC4**

*Must be used in conjunction with RC4 and RS2. (Black and white) **Must be used in conjunction with RB4 and RS2. (Black and white)

White Black Grey Brown **Product** Code Pipe Sockets RS1 (With fixing lugs) RS2*** Access Pipe RX1 Hopper RHS1##

80mm Round Downpipe & Fittings 85 EN 12200-1:2000



Product		Code
Shoe		
J		RBH3
Pipe Clip		
0	(Single fix)	RCH3
Pipe Socket		
		RSH1



Important when ordering: - To indicate the product colour(s) required, the following code suffixes should be used: B-Black, BR-Brown, G-Grey, W-White, C-Caramel, S-Sand. Please note all prices are per unit

www.floplast.co.uk Rainwater Systems 13

^{*}Must be used in conjunction with RCS4 and RSS2. (Black and white) **Must be used in conjunction with RBS4 and RSS2. (Black and white) ***Must be used in conjunction with RCS4 and RBS4. (Black and white)

^{***}Must be used in conjunction with RC4 and RB4. (Black and white)

Rainwater Systems

Miniflo 76mm/50mm Rainwater System 85 81 607:2004, 85 81 12200-1:2000, 85 81 1462:2004





Product	Code
Running Outlet	
4	ROM1
Stopend Outlet	

ROM2

REM1

	vvnite	Black	Grey	Brown
Product				Code
Fascia Bracket				
W			ı	RKM1
Union Bracket				
W			ı	RUM1

50mm Pipe & Fittings		
Product		Code
Pipe		
	2m	RPM2
Offset Bend		
3	11 2 ½°	RBM2

Product	Code
Shoe	
	RBM3
Pipe Clip	
	RCM1

Product	Code
Pipe Socket	
I	RSM1

Xtrafto 170mm/110 Semi-Elliptical Rainwater System

170mm Gutter & Fittings BS EN 1462:2004, BS EN 607:2004



7.2004	
Product	Code
Running Outlet	
	ROX1
Fascia Bracket	
U	RKX1

	KM 991316	, , , , , , , , , , , , , , , , , , , ,	ucn 0.0,
Product			Code
Union Bracket			
			RUX1
Stopend			
		External	REX1
		Internal	REX2

110mm Pipe & Fittings BS EN 1329:2000

Tromming a rining	93 03 111	1327.2000
Product		Code
Pipe - Plain Ended		
-	3m	SP1
	*4m	SP2
Pipe - Single Socket		
110	3m	SP3
	4m	SP4
Shoe		
6		SP161A
Pipe Clip		
2		SP82

Product	Code
Offset Bends:	
135° Top	SP440
135° Bottom	SP435
Hopper	
	RHX1
92½° Soil Pipe Branch	
10	SP190

Product	Code
92½° Soil Pipe Access Bend	
90	SP169
Access Pipe	
Socket/Spigot	SP274

*Not available in White

Gutter & pipe code reference numbers refer to length of run: 3 or 4 metres.

Important when ordering: - To indicate the product colour(s) required, the following code suffixes should be used: B-Black, BR-Brown, G-Grey, W-White, C-Caramel, S-Sand.

14 Rainwater Systems www.floplast.co.uk

INTRODUCING THE **NEW** ANTHRACITE COLOUR RANGE IN HI-CAP

Hi-Cap 115mm Rainwater System 85 EN 607:2004, BS EN 12200-1:2000, BS EN 1462:2004

115mm Gutter & Fittings




Product	Code
Union Bracket	
	RUH1
Running Outlet	
68mm	ROH1
Fascia Bracket	
U	RKH1



*FloPlast will fabricate any non-standard angle to special order.

68mm Round Downpipe & Fittings 85 EN 12200-1:2000



Product	Code
67½° Branch	
F	RY1
Shoes	
	RB3
Pipe Clip	
~	RC1



**Connects to 65mm square & 68mm round downpipe.

Gutter & pipe code reference numbers refer to length of run: 2.5 metres, 4 metres.

Important when ordering:- To indicate the product colour, the following code suffix should be used: A-Anthracite.



www.floplast.co.uk Rainwater Systems 15

"CAST IRON" STYLE Rainwater System 85 8H 607:2004, 85 8H 12200-1:2000, 85 8H 1462:2004

115mm Gutter & Fittings



HALF ROUND



HI-CAP



RAH9#

Niagara® OGEE 110mm Gutter & Fittings



٦.	- 7	a	\sim $^{\circ}$	0	E COLOR	
ı	- 1	zmm '	Gutter	Oκ	FITTIT	าตร

Product		Code
Gutter		
	4m	RG4
	2m	RG2
Angle		
	90°	RA1
	135°	RA2
	any degree	RA9#

Running	Outlet -	68mm	round

	RO1
Stopend Outlet - 68mm round	

Stopend Outlet - 68mm round

RO2

Stopend

External	RE1
Internal	RE2

Fascia Bracket

	RK1

Union Bracket

To Cast Iron Ogee gutter adaptors

	R/H	RD3
6	L/H	RD4

To Half Round Cast Iron gutter adaptors

	RD5
--	-----

Gutter & pipe code reference numbers refer to length of run: 2.5 metres & 4 metres.

Product		Code
Gutter		
	4m	RGH4
Angle		
60	90°	RAH1
FV	135°	RAH2

Running	Outlet	- 68mm	round

	ROH1
• 1	

Stopeno

Inter	nal RI	EH2

Fascia Bracket

	RKH1
--	------

Union Bracket

RI	UH1
----	-----

Important when ordering: -

To indicate "Cast Iron" on your order the CI suffix should be added to the product code e.g. RA1CI

#FloPlast will fabricate any non-standard angle to special order



Product		Code
Gutter		
	4m 3m	RGN4 RGN3
90° Angle		
	Internal	RAN1

-	External	RAN2
1050 4 1		

135° Angle	
	RAN3
	RAN4

Angle - Any Degree

	RAN9#
--	-------

Running Outlet - Multi Outlet

	RON1
--	------

Stopend Outlet - 65mm

L/H	RON2
R/H	RON3

Stopend - External

U/H L/H	REN1
R/H	REN2

Stopend - Internal

L/H	REN3
R/H	REN4

Fascia Bracket

U	RKN1
---	------

Union Bracket

RUN1

16 Rainwater Systems www.floplast.co.uk

"CAST IRON" STYLE Rainwater System 85 8H 607:2004, 85 8H 122001:2000, 85 8H 1462:2004






68mm Round Pipe & Fittings		
Product	V.	Code
Pipe		
2.5	5m	RP2.5
Offset Bend		
929	⁄2°	RB8
3 112!	⁄2°	RB6
Shoe		
7		RB4#
Pipe Clip		
حه		RC4#
Pipe Socket		
*		RS2#
67½° Branch		
•		RY1
Access Pipe		

Square/Round Downpipe Adaptor

1	RDS2

RX1

Universal Hopper



Connects to 65mm square & 68mm round downpipe

Ogee Hopper

V	RH4#
Connects to 68mm round and 65mm square dov	vnpipes.

Rectangular Hopper**

	RH5#
--	------

Connects to 68mm round and 65mm square downpipes.

Please note: If a larger outlet is required please contact our technical department on 01795 431 731

65mm Square Pipe & Fittings

oonini oquale ripe a rinings	
Product	Code
Pipe 2.5m	
	RPS2.5
Offset Bend	
92½°	RBS8
112½°	RBS6
Shoe	
	RBS4#
Pipe Clip	
	RCS4#
Pipe Socket	
	RSS2#
67½° Branch	
	RYS2

Motifs for Hoppers & Fittings

Product		Code
Fleur-de-Lis		
A	40mm	FL55
AL.	52mm	FL70
Tudor Rose		
AND THE REAL PROPERTY.	40mm	TR55
	52mm	TR70
Decorative Square		
	40mm	DS55
	52mm	DS70
Lion's Head		
	40mm	LH55
	52mm	LH70

40mm motifs can be used with RH4 and RH5 52mm motifs cannot be used with RH4

Fixings

Product	Code
Cast Iron Fixings	
	FC50
10	

12 gauge x 50mm stainless steel fixings for "Cast Iron" Range (Socket fixings).

Gutter clip and seal

Product		Code
Gutter Clip		
9	Round	RRC1
U	Niagara	RRNC1
U	Hi-Cap	RRHC1
C " C I		

Gutter Seals

/	Round	RRS1
\checkmark	Niagara	RRNS1
/	Hi-Cap	RRHS1

*With fixing lugs (Requires 2 x FC50 fixings)

**This product is rotationally moulded and subject to bowing along its length up to +/-4%.

Gutter & pipe code reference numbers refer to length of run: 2.5 metres & 4 metres.

Important when ordering: -

To indicate "Cast Iron" on your order the CI suffix should be added to the product code e.g. RA1CI



www.floplast.co.uk Rainwater Systems 17

Story Saver Rainwater Harvesting System 858515:2009



With the average home owner using around 150 litres of water per day, the **StormSaver** rainwater harvesting system will enable the metered home owner to recycle rainwater and potentially reduce their bills by up to 50%, whilst remaining kinder to the environment. StormSaver can also alleviate pressure on local drainage in line with Sustainable Drainage Schemes (SuDS), to help prevent flood risk

Benefits of using StormSaver:

- Uses over 75% less energy than other traditionally pumped Rainwater Harvesting systems, by using clever suction technology.
- Low decibel rating.
- Flow Rate of 10 litres per minute (same as mains pressure).
- Compact control unit, which can easily fit into either a kitchen cupboard, or be located in a utility room or garage.
- Cost effective solution to reuse rainwater effectively.
- The shallow dig tank is robust and comes with all the necessary components such as integral filtration, overflow siphon and inlet calmer pre-fitted for ease of installation.
- Ideal for new build properties and homes with up to 6 bedrooms.

ENVI	*	-	
Product Stand Same Bankana	Code	Size (L)	
StormSaver Packages			
	\$1500 \$3000 \$5000 \$7500	1500 3000 5000 7500	
Package includes: • Underground storage	e tank		
• 235mm Entrance sho	aft		
Pedestrian duty lid for	or tank		
 Control panel 			
• ½" Boosted floating	suction filte	er kit	
• 20m ½" Flexible suction hose			
2011/2 HEALDY SCHOLLINGS			

Underground Storage	Tanks	
	ST1500 ST3000 ST5000 ST7500	1500 3000 5000 7500

Product	Code	Size
Pedestrian Duty Lid		
	PDL1	
Entrance Shaft		
8	ES235	235(mm)
	ES635	635(mm)
Control Panel		
	CP1	
1/2" Boosted Floating Suction Filter Kit		
A	FK1	

Product	Code	Size
½" Flexible Suction He	ose	
	H20	20(mm)
	H40	40(mm)
Level Sensor		
	LS1	
Identification Tape and	d Label Pa	ıck
	ID1	
Rainwater Bosons Entire Consumption (Consumption Consumption Consu	-	



110mm Non-Return Valve - Single Flap



18 Rainwater Harvesting www.floplast.co.uk

Rainwater Harvesting

EcoFlo Rainwater Storage and Diverters











Product		Code
Rainwater Diverte	r Connects to 65mm square and 68mm round downpip	9
1	Not available in sand.	RVS1

Connector Kit



Not available in brown, grey, sand or "cast Iron" Style.

RVS2

Product	Code
Rainwater Diverter Connects to 80mm Round Downpipe	
Not available in "cast Iron" Style.	RVH1

MiniFlo Rainwater Diverter Connects to 50mm Round Downpipe



RVM1

Product	Code
100L Slim Water Butt	



WB100

100L Slim Water Butt Stand



ST100

2101 Slim Water Butt	Product	Code
ZTOL SIIIII VVOICI DOII	210L Slim Water Butt	



WB200

210L Slim Water Butt Stand



ST200

100L SLIM WATER BUTT

- 100L capacity.
- Space saving water butt ideal where space is at a premium.
- Supplied with tap and lid.
- Manufactured in the UK from recycled materials.

Dimensions

Water Butt: Stand: 32cm (121/2") Length 33cm (13") Length 36cm (14") Width 33cm (13") Width

95.2cm (371/2") Height 30.5cm (12") Height

210L SLIM WATER BUTT

- 210L capacity
- Traditional shape water butt with a large capacity.
- Supplied with tap and childproof lid.
- Manufactured in the UK from recycled materials.

Dimensions

Water Butt: Stand:

57cm (22½") Diameter 53cm (21") Diameter 97cm (38") Height 31cm (12") Height

www.floplast.co.uk Rainwater Harvesting

Introduction to Soil & Waste

FloPlast offer a comprehensive choice of systems and products, in a range of sizes and colours, to suit all tastes and applications.

Air Admittance Valves

FloPlast Air Admittance Valves have been awarded the prestigious BSI Kitemark (KM 512474) and are A1 rated in accordance with BS EN 12380.

AX110 - External Air Admittance Valve

The External Air Admittance Valve complements the existing range of Internal Air Admittance Valves. The external version eliminates the need for the installer to work and handle pipes above the roof line, therefore making it easierto comply with Work at Height (WAHR) and Manual Handling Regulations.

"Cast Iron" Style Ring Seal Soil System PVC-U

The FloPlast "Cast Iron" Style Rainwater and Soil Systems offer the authentic look of Cast Iron with all the benefits of PVC. This soil system complements the well established Half Round, Niagara & Hi-Cap "Cast Iron" Style Rainwater Systems.

- All sockets come complete with a "Cast Iron" style shroud.
- Full PVC-U system.
- 10 Year Performance and Colour Guarantee.
- 1.8m pipes for the traditional look.
- Pipe clips also replicate the traditional cast iron style.
- Strap on boss extra care should be taken when solvent welding the strap on boss as any excess solvent will be detrimental to the "Cast Iron" effect. Alternatively use external grade silicone sealant.



Benefits

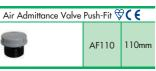
- Removal of unsightly ventilation stack.
- Removes the need for the installer to work
 & handle pipe above the roof line.
- (Work at Height (WAHR) and Manual Handling Regulations).
- Reduced installation time
- Materials cost saving bends, pipe, vent cowl and clips.

AX110

Air Admittance Valves BS EN 12380:2002 Attestation Level 4

Product	Code	Size
Air Admittance Valve	Compressi	ion
8	AV32 AV40 AV50	32mm 40mm 50mm

(White only) This product is not CE marked under the Construction Products Regulations 2011 $\,$



For 82mm solvent connection, remove seal from 110mm push-fit.

Product Code Size Air Admittance Valve Solvent ♥ (€ AF32 32mm 40mm 50mm

(White only) Universal adaptor to fit 32mm/40mm/50mm Solvent Waste Pine

Air Admittance Valve	Solvent 🕏	€
9	AV110	110mm



(Push-Fit/Solvent)

Ancillaries

Product	Code
40ml Compressed Silicone Lubrico	ınt Spray
	SL40
50g Silicone Lubricant Gel	
	SL50

Product	Code
800gm Lubricant Gel	
and the second	SG800
100gm Silicone Grease	
	SG100

Product		Code
125ml Solvent Cement		
	(€	SC125
250ml Solvent Cement		
	(€	SC250

20 Soil & Waste Systems www.floplast.co.uk

ABS Solvent Weld System BS EN 1455-1:2000, BS 5255: 1989

Product	Code	Size
3m Wastepipe		
0	WS01	32mm
	WS02	40mm
	WS03	50mm
Straight Coupling		
	WS07	32mm
	WS08	40mm
	WS09	50mm
90° Bend		
	WS10	32mm
6.40	WS11	40mm
	WS12	50mm
92½° (87½°) Bend		
	WS14	32mm
100	WS15	40mm
•	WS16	50mm
135° Bend (45°)		
	WS18	32mm
	WS19	40mm
	WS20	50mm
Tee		
9	WS22	32mm
Call Control	WS23	40mm
	WS24	50mm

√ST⊕M BS EN 1455-1:2000, BS 5255 : 1989			
Product	Code	Size	
90° Conversion Ber	nd		
	WS26	32mm	
10	WS27	40mm	
	WS28#	50mm	
135°(45°) Conversi	on Bend		
	WS76#	32mm	
	WS77#	40mm	
. 5			
Access Plug			
	WS30	32mm	
Eliza	WS31 WS32	40mm	
D: Cl:	W332	50mm	
Pipe Clip	Pipe Clip		
2	WS34	32mm	
	W\$35	40mm	
p. 1	WS36	50mm	
Reducer		12.22	
	WS38	40x32mm	
	WS39	50x32mm	
	WS40	50x40mm	
135° (45°) Branch			
	WS42*	32mm	
	WS43#	40mm	

N MARKET	White Bl	ack Grey	
Product	Code	Size	
Level Invert Reducer			
	WS50*	40x32mm	
92½° (87½°) Cross	Tee		
ar a	W\$58*	40mm	
Tank Connector			
1	WS60# WS61#	32mm 40mm	
Adaptors	Adaptors		
Male	WS63# WS64#	32mm 40mm	
Female	WS66# WS67#	32mm 40mm	

^{*}White only #Not available in black

Push-Fit Waste System BS EN 1451-1:2000, BS 5254: 1976 Material: Polypropylene



Product	Code	Size
135° Bend (45°)		
	WP18	32mm
	WP19	40mm
	WP20	50mm
Tee		
8	WP22	32mm
410	WP23	40mm
8	WP24	50mm
90° Conversion Bend		
	WP26	32mm
0	WP27	40mm
	**1 27	4011111
Socket Plug		
610	WP30	32mm
	WP31	40mm

		,
Product	Code	Size
Pipe Clip		
	WP34	32mm
en .	WP35	40mm
	WP36	50mm
Reducer		
	WP38	40x32mm
	WP39	50x32mm
	WP40	50x40mm
Tank Connector		
	WP60	32mm
	WP61	40mm
	44101	40mm

(50mm: grey only) White Black

www.floplast.co.uk Soil & Waste Systems 21

WP32

50mm

Unicom Compression Waste System 85 5254:1976, 85 81 1451-1:2000

Material: Polypropylene



Product	Code	Size
3m Wastepipe*		
	WP01 WP02	32mm 40mm
Straight coupling		
	WC07 WC08	32mm 40mm
90° Bend		
	WC10 WC11	32mm 40mm

Product	Code	Size
0-90° Adjustable Bend		
STO	WC14 WC15	32mm 40mm
135° Bend (45°)		
	WC18 WC19	32mm 40mm
Tee		
	WC22 WC23	32mm 40mm

Product	Code	Size
90° Conversion Bend		
	WC26 WC27	32mm 40mm
Reducer		
00	WC38	40x32 mm
Flexi-Tube		
	FT32 FT40	32mm 40mm

"Chrome" Style Unicom Compression Waste System

BS 5254:1976, BS EN 1451-1:2000

Material: Polypropylene



Product	Code	Size
1.1m Wastepipe (ABS	5)	
	CW01 CW02	32mm 40mm
Straight Coupling		
	CW07 CW08	32mm 40mm

Product	Code	Size
90° Bend		
500	CW10 CW11	32mm 40mm
Tee		
Bo	CW22 CW23	32mm 40mm

Product	Code	Size
Pipe Clip		
N	CW34 CW35	32mm 40mm
*Price per pack of 3		

"Chrome" Style Waste Traps 85 EN 274-1:2002

Material: Polypropylene



Product	Code	Size
Telescopic Bottle Trap 76mm seal		
	CT37T CT47T	32mm 40mm

System Features

- Enhances the area for visible installations.
- Ideal for all public areas, hotels, pubs & restaurants.
- Fits ABS, PVC, Copper & Polypropylene pipes.
- Gives an authentic chrome effect.

^{*}Also available in black and grey. See page 21.

TW472

Waste Traps 85 EN 2741:2002



Traps to BS EN 274 are manufactured in white, high temperature polypropylene with compression type outlets that fit plastic and copper waste pipes 32mm/1¼" and 40mm/1½".

Product	Code	Size	Product	Code	Size	Product	Code	Size
P Trap - 38mm seal		1/2 Bowl Sink Kit			Washing Mach	iine/Dishwashe	r Nozzle	
	TP33 TP43	32mm 40mm	ed.	TW475	40mm	3	THC40	40mm
P Trap - 76mm seal		Double Bowl Sink I	Kit - 76mm s	eal	Overflow & Ho	se Connector		
P	TP37 TP47	32mm 40mm	L. jo	TW476	40mm	3	THC41	40mm
S Trap - 38mm seal			Double Nozzle Tra	ıp - 76mm s	eal	Trap Height Adjustor		
M	TS33 TS43	32mm 40mm	The	TW477	40mm	(FT)	TA33 TA43	32mm 40mm
S Trap - 76mm seal			Appliance Half Tra	ıps - 76mm	seal	Telescopic Pede	estal Trap - 76m	nm seal
H	TS37 TS47	32mm 40mm		TW473	40mm		TD372T TD374T	32x32mm 32x40mm
Telescopic P Trap - 76mm seal			Appliance Half Tro	ıps - 76mm	seal	Patent No. GB2362658. Reg. Design No. 209201		No. 2092016
I		40		T) 4/47/4	40	Shower Traps		
4	TP47T	40mm	3	TW474	40mm	(w)	TH41	40×19mm Plastic grid
Shallow Bath Trap -	38mm sec	al	Bottle Trap - 38mm	seal		1	TH43	40x19mm
1	TSB42	40mm *With cleaning eye and 20mm seal		TB33 TB43	32mm 40mm		TH51	40x50mm Plastic grid 40x50mm
Low Level Bath Trap - 50mm seal		Bottle Trap - 76mm	seal			TH53	Chrome grid	
- A			. 9	TB37	32mm	FastFlo Shower	Trap	
A.	TLB45	40mm	-	TB47	40mm		TH52	40 x
Washing Machine Tr	rap		Anti Vac Bottle - 7	6mm seal			11132	50mm
E als			En.	TB37A	32mm	Wet room Show	er Trap	
C. A.	TW470	40mm		TB47A	40mm	CHES.	TH54	40 x
Washing Machine I	(it - 76mm	seal	Telescopic Bottle Tr	ap - 76mm	seal		11134	50mm
		40mm	E.	TB37T	32mm	Trap Seal Kits (4 piece)	
0	TW471	Includes 600mm stand pipe and 2 clips	C.	TB47T	40mm		TK32	32mm
Running 'P' Trap - 7	⁷ 6mm seal	pipo una 2 cups	Plain Swivel Elbow			0	TK40	40mm
900	TR47	40mm		WC26 WC27	32mm 40mm			
ci la lei lie	7/		Markin M. I.					
Single Bowl Sink Kit	- /6mm s	eal	Washing Machine	ree				
100								

www.floplast.co.uk Soil & Waste Systems

TWT41

40mm

Overflow Waste System

21.5mm Overflow Waste PVC-U Solvent



Product	Code	
135° (45°) Bend		
	OS12	
Tee		
6	OS13	
Straight Tank Connector		
Ca	OS14	





Product	Code	
Bent Tank Connector		
500	O\$15	
Pipe Clip		
	OS16	

Overflow Waste Reducer*



*Fits into socket of both push-fit and solvent weld systems.

1 10mm Solvent Soil System PVC-U

RS FN 1329-1:2000 RS 4514:2001 RS FN 1453-1:2000



Product	Code	
90° Bend (Spigot/socket)		
P	SS168	
92½° (87½°) Branch (Triple socket)		
3 0	SS191	
135° (45°) Branch (Triple socket)		
	SS211	
Vent Terminal		
	SS302	
Short Boss Pipe		
	SS583	
Strap Boss		
0	SS319	
Boss Adaptor		
32mm 40mm	SS20 SS21	
Access Pipe (Double socket)		
-	SS275	









OS17

OS18

Product	Code
Screwed Access Cap	
	SS292
$92\%^\circ$ (87½°) Access Bend (Doubl	e socket)
	SS569
001/9/071/9\A B L m :	1 1 1





24 Soil & Waste Systems www.floplast.co.uk

Ring Seal Soil System PVC-U $^{\rm 85\,BN\,1329+12000,\,85\,4514:2001}_{\rm 85\,BN\,145331+2000}$

110mm Pipe and Fittings	/
Product	Code
Pipe-Plain Ended	
3m 4m	SP1 SP2*
Pipe-Single Ended	
3m 4m	SP3 SP4
Pipe/Socket Clip	
Pipe Clip Socket Clip	SP82 SP83*
Double Socket Pipe Coupling	
	SP105
Single Socket Pipe Coupling	
•	SP124
92½° (87½°) Bend (Socket/Spigot)	
9	SP161
92½° (87½°) Bend (Double Socket)	
9	SP561
112½° (67½°) Bend (Socket/Spigot)	
4	SP162
135° (45°) Bend (Socket/Spigot)	
	SP163
135° (45°) Bend (Double Socket)	
9	SP563
Adjustable Bend 0-90°	
(PP - Do not solvent weld)	SP560
135° (45°) Offset Bend - Top	
4	SP440
135° (45°) Offset Bend - Bottom	
9	SP435
92½° (87½°) Branch	
4	SP190
112½° (67½°) Branch	
4	SP200

Product	Code	
135° (45½°) Branch		
4	SP210	
92½° (87½°) Double Branch		
age.	SP230	
92½° (87½°) Access Bend		
or and a second	SP169	
92½° Corner Branch (Special ord	ler only)	
4	SP232	
92½° (87½°) Access Branch		
4	SP502	
Screwed Access Cap		
-	SP292	
Socket Plug		
	SP296	
Access Pipe (Socket/Spigot)		
&	SP274	
Access Pipe (Socket/solvent socket)		
*	SP275*	
Boss Pipe (Socket/Spigot)		
-	SP581	
Boss Pipe (Socket/solvent socket)		
₹	SP582*	
Short Boss Pipe		
	SP583	
Strap Boss		
©	SP319	
Soil Manifold 32/40/50mm connections		
(One open boss)	SP588*	
Weathering Collar		
a	SP300	













Product	Code	
Vent Terminal		
	SP302	
Extract Cowl		
	SP310	
500 x 600mm Weathering Slate	Э	
0	SP320	
Boss Adaptor - Rubber Push - Fi	t	
32mm 40mm 50mm	SP10 SP11 SP12	
Solvent Boss Adaptor		
32mm 40mm 50mm	SP20 SP21 SP22	
Fire Protection Collar 110mm		
(FC55, FC82 & FC160 available to order)	FC110	
Reducers		
Product	Code	
110x50mm Waste#		
9	SP95	
110x68mm Rainwater		
	SP96	
110x82mm Soil (Grey only)		
3	SP97	
Universal Waste Adaptor (32/40/	′50)	
	D95	

SP107*

SP140*

Drain Connector

Universal Pipe Connector (Adapts to soil/clay/CI/drainage)

Soil & Waste Systems 25 www.floplast.co.uk

[#] To reduce to 32mm or 40mm waste use SP10, SP11 or SP12

^{*}Not Available in white

"CAST IRON" STYLE Ring Seal Soil System PVC-U

Important when ordering: - To indicate "Cast Iron" on your order the CI suffix should be added to the product code e.g. SP161CI 110mm Pipe and Fittings





Product	Code	
1.8m Pipe - Plain Ended - 110m	m	
	SP9	
110mm Pipe Coupling (Requires 2 x	FC65 fixings)	
•	SP115	
Pipe Clip (Requires 2 x FC65 fixings)		
U	SP84	
8mm Pipe Spacer Bracket		
	SP89	
92½° (87½°) Bend (Socket/spigot)		
	SP161*	
135° (45°) Bend (Socket/spigot)		
	SP163*	
92½° (87½°) Bend (Double socket)		
Q.	SP561*	

Product	Code	
135° (45°) Bend (Double/spigot)		
	SP563*	
92½° (87½°) Double Branch		
	SP230*	
92½° (87½°) Branch		
	SP190*	
92½° (87½°) Branch (Without side bosses)		
	SP192*	
92½° (87½°) Access bend		
100	SP169*	
Access Pipe (Socket/spigot)		
₽	SP274*	
Boss Pipe (Socket/spigot)		
#	SP581*	

Unit		"Cast Iron
Product		Code
Strap Boss		
0		SP319
Cast Iron Fixings		
•		FC65##
110mm Vent Terminal		
AMA		SP302
110mm Weathering C	ollar	
46.		SP300
500x600mm Weather	ing Slate	
0		SP320
*All complete with socket shroud. **12 gauge x 65mm Stainless Steel f		

(Socket Fixings).The FC65 is a 12 gauge x 65mm Stainless Steel bolt, that requires a12mm, 12 point star head socket to tighten it. When fixing product to concrete, brick, block etc fix FC65 in the same way as any other screw by using a plug type fixing, and into timber by pilot drilling a starter hole first.

#Solvent cement can be used, with caution, alternatively use external silicone sealant.

Soil-WC Connectors BS EN 1329-1:2000, BS 5627:1984

SP103



Product	Code
Swan neck	
	SP100
Straight	
	SP101
Offset	
	SP102
90° Bend	

Product	Code
250mm Extension	
	SP104
Flexible	
	SP106
14° Connector	
	SP108

flexiflo Connectors

Product	Code	Size(mm)
Coupling		
OF I	WF07 WF08	30-38 38-45
Elbow		
000	WF11 SP111	40-48 105-116

26 Soil & Waste Systems www.floplast.co.uk

Introduction to Underground Drainage Systems

FloPlast Underground Drainage Systems are available in 110mm & 160mm sizes.

FloPlast Underground Drainage Systems comply where applicable, with the requirements of the following British Standards.

BS EN 1401-1: 2009 PVC-U Underground Drainage Systems.

BS4660: 2000 PVC-U Ancillary Items (Rodding eyes, Access fittings etc).

BS EN 124: 1994 Access covers, gratings and frames.

BS EN 13598-1:2010 Specification for Ancillary fittings including shallow Inspection Chamber.

BS EN 13476-2: 2007: Structured wall piping (PVC-u) for non-pressure Underground Drainage Systems.

KM 563461 applies to BS EN 1401-1: 2009 for a UD application.

KM 563462 applies BS EN 13476-2: 2007 for a UD application.

KM 544332 applies to BS EN 1401-1 (fittings for UD application).





Scan with your smart phone

to watch our Underground Drainage installation video



GroundGuard

Lightweight ground reinforcement system suitable for pedestrian areas and light vehicle access.

Product	Code
GroundGuard Tiles	
Pack of 20 = 3.2 square metres 1 Tile = 390 x 390 x 40mm	G40
Tested in excess of 200 tonnes	040

GroundGuard is suitable for:

- Additional/overflow grass car parks.
- Walkways and disabled access routes.
- Golf buggy paths.
- Driveways and residential lawn parking.

Please visit www.floplast.co.uk for installation instructions.

Land Drainage

Corrugated coiled land drainage pipe manufactured in PVCu.

Developed	•	
Product Land Drainage - 25m Coil	Code	No Size O.D
	L8025 L10025	80mm × 25m 100mm × 25m

Product	Code	No Size O.D
Couplings		
	LC80 LC100	80mm 100mm
Multi-Junction Branch		
	П100	80/100mm

www.floplast.co.uk Underground Systems

Underground Drainage System PVC-U BS 46602000, BS BH 13401-1:2009, BS BH 13401-1:2009, BS BH 13401-1:2009, BS BH 13401-1:2009

110mm Pipe & Fittings, PVC-U







110mm Pip	e & Fittings, PVC-U				NON-SOURCE NAM-SOURCE KAN-SOURCE	Terracotto
Product			Code	Product		Code
Pipe				Large Radius	Bends	
	Plain Ended	3m	D043		87½° Plain End	D281
	(Bale quantity 50)	6m	D046		45° Plain End	D283
	, ,	OIII	D040		871/2° PE with Channel Access	D581
					45° PE with Channel Access	D583
	Single Socket (Bale quantity 50)	3m 6m	D143	Equal Junction	ns	
	(buto quantity 50)	OIII	D146		07/01	
Pipe Couplin	9				87½° Junction (Double Socket) 45° Junction (Double Socket)	D190
	-				45° Junction (Double Socket)	DZIC
Co land	Single Socket Coupling		D124			
					87½° Junction (Triple Socket)	D191
					45° Junction (Triple Socket)	D211
	Double Socket Coupling		D105	Access Fitting	S	
	Removable centre stop for use as Slip coupling				-	
Single Socke	t Bends				87½° Access Bend	D169
					(Socket/spigot)	
AIT C	87½° Bend (Socket/Spigot)		D161			
	45° Bend (Socket/Spigot)		D163		Access Pipe (Socket/spigot)	D274
					(Jockel) spigor)	
7/50	30° Bend (Socket/Spigot)		D164			
	15° Bend (Socket/Spigot)		D167		Screwed Access Aap	D292
Double Socke	ot Bands					
DOUDIE SOCK	ei belius				Channel Access Pipe	D070
A TOP	87½° Bend		D561		PE 1.5m	D870
	07 72 Delia		D301	Rodding Point	1.	
	450 P		55.0	Rodding Foin	15	
	45° Bend 30° Bend		D563		PCV Oval Rodding Point	D881
	15° Bend		D564 D567		(Spigot)	D001
	13 Delia		D307			
	071/0 B . B . I		5.571		PCV Oval Rodding Point	D882
	87½° Rest Bend		D571	8	(Socketed)	2002
					PCV Square Rodding Point	D883
	87½° Settlement Rest bend		D570		(Spigot)	
					PCV Square Rodding Point (Socketed)	D884
	0-90° Adjustable Bend		D560		(Sociolog)	
					ith sealed access cover suitable for loading up to 10kN (1 ton s supported by a concrete plinth)	ne) where th
110mm non-	return valve			DrainGuard	supported by a concrete plintiff)	
100 mg	110 N D	(E		Didilioddid		
and a second	110mm Non-Return		D550		Fits round and square downpipe	DG1

28 Underground Systems www.floplast.co.uk

Valve-Single Flap

Underground Drainage System PVC-U BS 4660:2000, BS EN 1401-1:2009, BS EN 124:1994,

110mm Pipe & Fittings, PVC-U

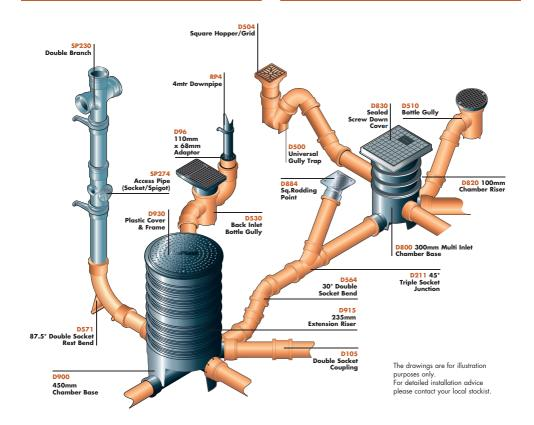






Product		Code
Universal Tra	ps	
	Universal Gully Trap (Socket/Spigot 45°)	D500
T	Low Back 'P' Trap	D501
	Leaf/Debris Interceptor Gully (Black)	D94
	Spare Square Grid	D502





Underground Systems 29 www.floplast.co.uk

Underground Drainage System PVC-U BS 4660:2007, BS EN 13598-1:2009, BS EN 13598-1:2010

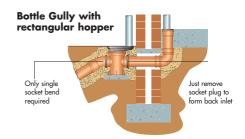
110mm Fittings, PVC-U

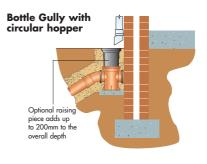


	<u> </u>	
Product		Code
Bottle Gully T	raps	
	Bottle Gully Circular Grid	D510
	NEW Bottle Gully Square Grid	D515
	Bottle Gully Rectangular Grid	D520
	Back Inlet Bottle Gully Rectangular Grid	D530
	Back Inlet Bottle Gully Circular Grid	D540
	Round Hopper and Grid	D514
	NEW Square Hopper and Grid	D518
-	Rectangular Hopper and Grid	D524
	200mm Riser	D505
Adaptors		
	110x50mm Waste Adaptor (Grey/Black/White) 110x68mm Rainwater Adaptor	SP95 SP96
	(Grey/Black/White)	
	Universal Waste Adaptor (32/40/50mm)	D95
0	Universal Rainwater Adaptor (Square/Round)	D96
	80x110mm Adaptor	D97
	160×110mm Level Invert (Socket/Spigot)	D99
Co	Supersleve Clay Adaptor DS (Black)	D100

Hepsleve Clay Adaptor DS (Black)

		erracotta		
Product		Code		
Drain Connec	ctor			
	(Black/Grey only)	SP107		
Flexible Coup	lings, Connectors and Adaptors			
	Coupling 98mm-115mm	D102		
1 A A	Adaptor A: 98mm-115mm B: 120mm-136mm	D103		
Socket Plug				
		D296		





The drawings are for illustration purposes only. For detailed installation advice please contact your local stockist.

30 Underground Systems www.floplast.co.uk

D101

Underground Drainage System PVC-U 85 4660:2007, B5 EN 1307-1:2009, B5 EN 13598-1:2010

110mm Fittings, PVC-U



	Product		Code	Product		Code
Large Inspection Chamber - 450mm Diameter (LIC)				Mini Access	Chamber - 300 Diameter (MAC)	
		270mm Deep Chamber Base - 5x110mm flexible inlets / Supplied with 4 socket plugs (Allows for 0.20° of movement)	D900		270mm Deep Multi Inlet Chamber Base - 5x110mm flexible inlets / Supplied with 4 socket plugs (Allows for 0-20" of movement)	D800
	-	270mm Deep Chamber Base - 5x110mm fixed inlets / Supplied with 4 socket plugs	D910		270mm 45° Inlet Chamber Base - 3x110mm flexible inlets / Supplied with 2 socket plugs (Allows for 0-20° of movement)	D801
		235mm Extension Riser (Can be cut to size)	D915		270mm 90° Inlet Chamber Base - 3x110mm flexible inlets / Supplied with 2 socket plugs (Allows for 0-20° of movement)	D802
	0	Riser Sealing Ring (Use with each Riser)	D935	7	270mm 45° Inlet Chamber Base - 3x110mm Fixed inlets / Supplied with 2 socket plugs	D810
		450mm Plastic Cover & Frame (35 kN)	D930*		100mm Chamber Riser With integral rubber ring (60mm cut down facility)	D820
		450mm Plastic Cover Frame with 350mm Restricted Access (35 kN) (For use with I.C. over 1.2mtr deep up to 3mtr)	D931*		200mm Chamber Riser With integral rubber ring (60/100/150mm cut down facility)	D822
		Cast Iron Cover & Plastic Frame (35 kN) (For replacement purposes only)	D923		340mm Sealed Screw Down Cover and Frame (35kN)	D830
	Ö	Block Paving Cover 450mm Square/Round	D933	\$	Block Paving Cover 300mm Square/Round	D932
		450mm Ductile Iron Cover/Frame (B125)	D934			



Conforms to the requirements of SfA7.





www.floplast.co.uk Underground Systems 31

Underground Drainage System PVC-U

160mm Pipe & Fittings, PVC-U



·	e a riiiiigs, r ve o	Code			
Product Pipe		Code			
гіре					
	Plain Ended (bale quantity 33) 6m	6D046			
0	Single Socket (bale quantity 33) 3m 6m	6D143 6D146			
Pipe coupling					
	Double Socket Coupling Removable centre stop for use as slip coupling	6D105			
Single socket	bends				
W.	87½° Bend (Socket/spigot) 45° Bend (Socket/spigot)	6D161 6D163			
1	30° Bend (Socket/spigot) 15° Bend (Socket/spigot)	6D164 6D167			
Double socke	t bends				
	87½° Bend	6D561			
	45° Bend 30° Bend 15° Bend	6D563 6D564 6D567			
Adaptors					
	160x110mm Level Invert (Socket/spigot)	D99			
	Flexi-Adaptor Cast iron/160mm C€	6D102			
The state of the s	Clay Adaptor A: 160mm-180mm B: 180mm-200mm	6D104			
Equal junction	ns				
	87½° Junction (Double Socket) 45° Junction (Double Socket)	6D190 6D210			
	87½° Junction (Triple Socket) 45° Junction (Triple Socket)	6D191 6D211			
160/110mm Unequal junctions					
	160x110mm 87½° Junction (Double socket)	6D198			
	160×110mm 45° Junction (Double socket)	6D218			

		Terracotta		
Product		Code		
160mm Large Inspection Chamber - 450 Diameter (LIC)				
() () () () () () () () () ()	160mm × 160mm 90° Chamber Base With two 45° 110mm Inlets	6D900		
Use a proprietary adh Construction Adhesive	esive such as Siroflex MS Polymer or CT1 Sealant & to seal first riser to base.			
	235mm Extension Riser (Can be cut to size)	D915		
	Riser Sealing Ring (Use with each riser)	D935		
	450mm Plastic Cover & Frame (35 kN)	D930*		
	450mm Plastic Cover & Frame With 350mm restricted access (35 kN) (For use with 1.C. over 1.2mtr deep up to 3mtr)	D931*		
1000	Cast Iron cover & Plastic Frame (35 kN)	D923		
*To conform with new document H Building Regulations H2000 use D930 or D931 as required.				
800gm Lubricant Gel				

0gm Lubricant Gel

SG800



32 Underground Systems www.floplast.co.uk

FloDrain 1 10mm Domestic Channel Drainage BS EN 1433:2002 Attestation level 3

Polypropylene/ABS



D720

Product	Code			
Channel - 1 Metre length including grate (Pallet quantity 90)				
CE	D700			
Drain Corner				
(E	D710			
Garage Pack (Pallet quantity 16)				
	D750			
(Consists of 3x1m Channel lengths plus 1x End cap & 1x End outlet)				
End Cap				
	D711			

- Suitable for domestic areas where surface water collects:
 - Driveways and pathways
 - Patios and conservatories
 - Swimming pools and sports areas
 - Gardens and water features
 - Retaining walls
- Quality domestic surface Channel Drainage 110mm x 100mm.
- Anti-slip heel guard grating.
- Garage Pack available (3 x 1m lengths, End cap and Outlet).
- Manufactured to BS EN 1433, with a load class A15 1.5
- · 4 outlets per length for maximum flexibility.
- Quad section for corners and junctions.
- Concave grid for maximum flow.

Product Code Channel Drain with Galvanised Grate (Pallet quantity 90) D701 Drain Corner with Galvanised Grate



Galvanised Garage Pack (Pallet quantity 16)



Sump/Trap Unit and Basket



D732

Threshold Channel Drain - 1m



Channel Drain Jointing Clip



D734



www.floplast.co.uk Underground Systems 33

D712

MDPE Systems

MDPE Pipe

^{*50}mm & 63mm sizes available to special order

Medium Density Polyethylene Pipe (MDPE) 12 Bar								
Nom Size O.D	Code	Price 25m Coil	Code	Price 50m Coil	Code	Price 100m Coil	Code	Price 150m Coil
20mm	111601	34.32	111602	68.60	111603	131.08	111604	196.47
25mm	112601	42.10	112602	84.16	112603	160.14	112604	240.22
32mm	113601	67.49	113602	134.97	113603	254.60	113604	381.97

Fittings for MDPE Pipe

'Supreme' Compression fittings for MDPE pipe BS EN 12201-3:2011

FloPlast 'Supreme' range offers everything you could ask of a compression fitting. They are suitable for use below ground on cold water services with polyethylene pipes manufactured in accordance with the requirements of BS EN 12201 - 2:2011 (BLUE).

Product	Code	Size	Product	Code	Size
Stopcock-Plastic			Wall Plate Elbow		
T.	491042 492042	20mm 25mm	_	491105 492205	20mm x½" 25mm x¾"
Pipe Liner			90° Elbow		
	491000 492000 493000	20mm 25mm 32mm		491015 492015 493015 495015*	20mm 25mm 32mm 50mm
Adaptors Kit for copper pipe BS EN 1057 (Pull out			000 T	496015*	63mm
15mm Copper 22mm Copper	491003 492003	20mm 25mm	90° Tee	491024 492024	20mm 25mm
Universal Adaptors Fits plastic, lead,cop				493024	32mm
15-21mm 15-21mm 21-27mm	491007 492007 492008	20mm 25mm 25mm		495024* 496024*	50mm 63mm
27-34mm	492009	25mm	Male Adaptor		
				491102 491202 492102 492202	20mm x ¹ / ₂ " 20mm x ³ / ₄ " 25mm x ¹ / ₂ " 25mm x ³ / ₄ "
Terminal Cap				492302	25mm x1"
	491006 492006	20mm 25mm		493202 493302	32mm x ³ / ₄ " 32mm x1"
	493006	32mm	Female Adaptor		
Coupling				491103 491203	20mm x ¹ / ₂ " 20mm x ³ / ₄ "
	491012 492012 493012 495012* 496012*	20mm 25mm 32mm 50mm 63mm		492103 492203 492303 493203 493303	25mm x ¹ / ₂ " 25mm x ³ / ₄ " 25mm x1" 32mm x ³ / ₄ " 32mm x1"
Reducing Coupling			Reducing 90° Tee		
	492113 493213 495313*	25x20mm 32x25mm 50x32mm		492125 493225 495325*	25x20x25mm 32x25x32mm 50x32x50mm

FloPlast 'Supreme' range of MDPE compression fittings are a Water Regulations Advisory Scheme Approved Product. (Certificate No. 1112064)



34 MDPE Systems

FloFit Hot & Cold Plumbing Systems

Flofit PE-X Pipe								
Nom Size O.D	Code	Price 25m Coil	Code	Price 50m Coil	Code	Price 100m Coil	Code	Price 3m Length
10mm	N/A	N/A	120402	<i>77</i> .15	N/A	N/A	N/A	N/A
15mm	121401	44.57	121402	89.17	121403	178.32	121400	5.57 (20 per pack)
22mm	122401	89.17	122402	1 <i>7</i> 8.32	N/A	N/A	122400	11.10 (20 per pack)

Push-fit Fittings for FloFit Pipe

FIOFIC is a flexible and fully demountable push-fit plumbing system. The product is suitable for all domestic and small commercial hot & cold water installations, including central heating for both pressurised (unvented) and combi (vented) systems. FloFit enables the installer to undertake a faster, easier and more cost effective installation. Independent testing confirms time-saving of up to 40% compared with traditional methods. FloFit Fittings are manufactured in accordance with BS7291. PT: 1/2/3 and are a WRAS... (All FloFit pipe is kitemarked to BS7291 Parts 1 & 3, Class S, Licence n

Product	Code	Size			
Straight Couplings					
	FC10 FC15 FC22	10mm 15mm 22mm			
Reducing Couplers					
	FRC15 FRC22	15x10mm 22x15mm			
Elbows					
	FB10 FB15 FB22	10mm 15mm 22mm			
Equal Tees					
	FT10 FT15 FT22	10mm 15mm 22mm			
Reducing Tees	1 2	3			
3 2	FRT151010 FRT151510 FRT151522 FRT221515 FRT222210 FRT222215	15x10x10mm 15x15x10mm 15x15x22mm 22x15x15mm 22x22x10mm 22x22x15mm			
Stem Elbows					
	FS10 FS15	10mm 15mm			
Tap Connectors					
	FTC1512 FTC1534 FTC2234	$15 \text{mm} \times \frac{1}{2}''$ $15 \text{mm} \times \frac{3}{4}''$ $22 \text{mm} \times \frac{3}{4}''$			
Bent Tap Connectors					
	FBC1512	15mm x ½″			

o 36801 쯑 and WRAS appr					
Product	Code	Size			
Stop Ends					
	FE10 FE15 FE22	10mm 15mm 22mm			
Polybutylene Inserts (Blue)	(Pack 50)				
	FPI15 FPI22	15mm 22mm			
PE-X Inserts (White) (Pack 5	0)				
	FXI10 FXI15 FXI22	10mm 15mm 22mm			
Blue Collet Clips (Cold water a	use) (Pack	50)			
7	FCB10 FCB15 FCB22	10mm 15mm 22mm			
Red Collet Clips (Hot water us	e) (Pack 5	0)			
0	FCR10 FCR15 FCR22	10mm 15mm 22mm			
Pipe Cutters					
	FFC1				
Chrome ISO Valve					
12	FV15	15mm x 15mm			
Flexi - Hoses					
	FH10 FH11 FH20 FH21 FH15	15mm x ½" x 300mm 15mm x ½" x 500mm 22mm x ¾" x 300mm 22mm x ¾" x 500mm 15 x 15 x 300mm			
ISO Valve / Flexi - Hose					
	FH30	15mm x ½″ x 300mm			

FloPlast

building the future

FloPlast Limited
Castle Road
Eurolink Business Park
Sittingbourne
Kent ME10 3FP
UK

Tel: 01795 431731

Sales Office Direct Line: 01795 421422

Fax:

01795 431188

E-mail:

sales@floplast.co.uk

Website:

www.floplast.co.uk



Systems available:































































