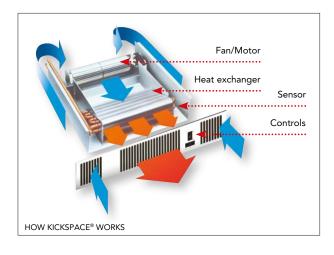


Clever by design, MYSON's innovative, plinth heaters provide a space saving heating solution for kitchens where vital wall space is often taken up by a traditional radiator. The discrete KICKSPACE® can be fitted easily under units allowing more interior design freedom and rapid space heating using a high surface area heat exchanger.



#### HYDRONIC - KICKSPACE® 500, 600 AND 800

The most popular range of KICKSPACE® are the hydronic models that integrate directly into the existing central heating system. These three models provide heat outputs from 1kW to 2.6kW, providing warmth for any room. The fan on these models will activate with the central heating system.

#### **HYDRONIC - KICKSPACE® 80S AND 80D**

NEW to the KICKSPACE® range, the KICKSPACE® 80S and 80D are a lower height and suitable for Ikea and European style kitchen units. They have all the features of the KICKSPACE® and come in a single and double width for extra output.

#### **LOW VOLTAGE HYDRONIC - KICKSPACE® 600-12V**

This unique model means you get all the advantages of KICKSPACE® but it can be used in areas of high humidity, such as bathrooms and en-suites.



### **ELECTRIC - KICKSPACE® 500E AND 600E\***


The electric range is perfect for properties without a central heating system or in rooms where there is no existing pipework. Quick and easy to fit, the 500E can provide a heat output up to 2kW while the 600E is up to 3kW.

### **DUO - KICKSPACE® 500 DUO**

The Duo model combines the advantages of the hydronic and electric models, with the flexibility to switch between central heating and electric modes.

# **CONTROLS & ACCESSORIES**





\*DUO = Electric/Hot Water

### KICKSPACE® Grilles

KICKSPACE® grilles are available in four finishes, white, black, chrome and brushed stainless steel. All KICKSPACE® models\* are supplied with white grilles however alternative finishes can be purchased separately.

\*The KICKSPACE® 600E grille is an integral part of the product and therefore cannot be removed, it is available in white or brushed stainless steel.

# KICKSPACE® Remote Thermostat

The KICKSPACE® room thermostat senses the room temperature and, if required, will activate the unit to provide additional heat. It is suitable for use with hydronic models only (500, 600, 600-12V, 800, 80S & 80D).

**SUPPLIED WITH:** 3 metres of cable.

#### KICKSPACE® Remote Wall Switch

The KICKSPACE® remote wall switch is available in white or brushed stainless steel. The remote wall switch is suitable for use with hydronic models only (500, 600, 600-12V, 800, 80S & 80D).

SUPPLIED WITH: 3 metres of cable.



# **GENERAL SPECIFICATION & TECHNICAL INFORMATION**



#### CERTIFICATION

Carries the CE mark and conforms to the Low Voltage Directive 2014/35/EU and the EMC Directive 2014/30/EU. Outputs are tested to BS 4856 Part 1. Sound levels are tested to EN 23741.



2 year guarantee from date of purchase against manufacturing defects.

COLOUR

Supplied grilles finished in white (RAL 9016). Black (RAL 9011), chrome and brushed stainless steel can be purchased separately.

ACCESSORIES

Wall switches, thermostat and fascia grilles available for hydronic 500, 600, 800, 80S & 80D only. Please see page 126 & 129.



Closed circulation, 2 pipe pump assisted central heating systems. \\

CONNECTIONS

Hydronic/Duo: 15mm copper pipes.

Compression: Compression fitting flexible hoses supplied.



#### AIR VENTS

Integrated (hydronic/duo only).



#### **OPERATING PRESSURES**

Tested to a pressure of 20 bar. Working pressure of up to 10 bar.



### OPERATING TEMPERATURE

Maximum 90°C.



#### **ELECTRICAL SUPPLY**

220-240V-50Hz.
KICKSPACE® 500, 600, 600-12V, 800, 80S & 80D require a supply fused at 3A.
KICKSPACE® 500 DUO requires a supply fused at 5A.
KICKSPACE® 500E requires a supply fused at 10A.
KICKSPACE® 600E requires a supply fused at 13A.



#### **DELIVERY**

2 - 5 working days.

For more general information, please see page 242.

HYDRONIC MODEL	LS								
		Fan	Fan Model						
		Speed	500	600	800	600-12V	500 DUO	80\$	80D
	Nominal Height (mm)	ı	101	101	101	101	101	80	80
Dimensions	Depth (mm)	-	309	309	309	309	318	301	301
	Length (mm)	-	496	550	603	550	496	560	760
·	·								
C       - *	Sound Pressure (dBA)	Normal	25.7	26.4	28.5	29.4	25.7	24.5	21.8
Sound Levels*	(at 2.5m)	Boost	38.1	37.2	49.8	39.0	38.1	31.4	35.6
Weight,	Unit Weight (kg)	ı	4.3	5.0	5.5	7.9†	4.5	3.83	5.13
Water Content	Water Content (I)	1	0.26	0.30	0.34	0.30	0.26	0.17	0.25
& Motor Power	Motor Power (W - max.)	-	25	40	40	40	25	13	17
	Air Flow (m³/h)	Normal	70	106	139	106	70	68	87
Air Flow Rates	All Flow (m-/n)	Boost	90	138	210	138	90	71	90
All Flow Rates	Air Flow (ft³/h)	Normal	2471	3742	4908	3742	2471	2313	3192
	All Flow (IC/II)	Boost	3177	4872	7415	4872	3117	2511	3069

		ltr/h	Model						
		itr/n	500	600	800	600-12V	500 DUO	805	80D
	mm wg	455	788	1046	911	1046	652	592	613
		340	488	625	544	625	380	372	439
Annrovimate		227	231	326	258	326	204	207	295
Approximate Hydraulic		113	82	95	82	95	68	95	176
Resistance	l B	455	7.7	10.3	8.9	10.3	6.4	5.8	6.0
		340	4.8	6.1	5.3	6.1	3.7	3.6	4.3
	kPa	227	2.3	3.2	2.5	3.2	2.0	2.0	2.9
		113	0.8	0.9	0.8	0.9	0.7	0.9	1.7

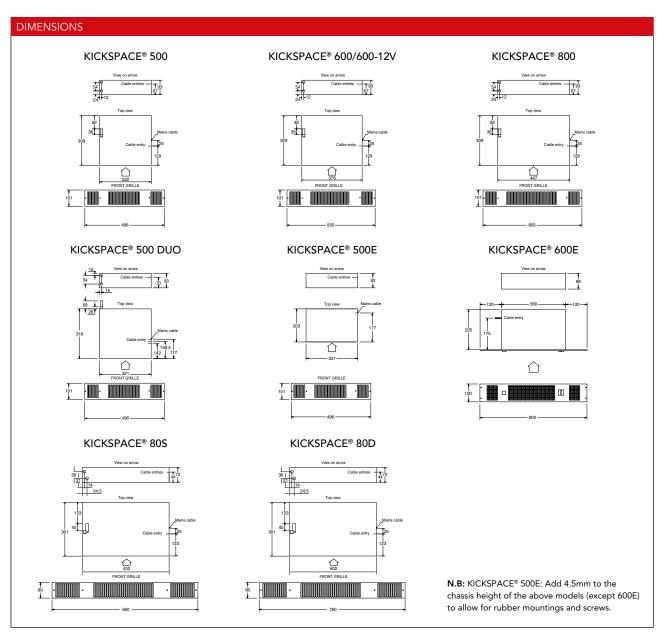
<sup>\*</sup>Sound levels tested in accordance with EN 23741.

<sup>†</sup>Includes transformer.

# TECHNICAL INFORMATION (cont...)

ELECTRIC MODELS				
		Fan Carand	Mod	lel
		Fan Speed	500E	600E
	Nominal Height (mm)	-	101	100
Dimensions	Nominal Depth (mm)	-	203	225
	Nominal Length (mm)	-	496	600
C 11 1*	Sound Pressure (dBA)	Low	27.2	38.0
Sound Levels*	(at 2.5m)	High	40.2	-
Weight	Unit Weight (kg)	-	3.0	3.5
	A: FL (-3/L)	Low	70	210
Ata Elass Datas	Air Flow (m³/h)	High	90	-
Air Flow Rates	A: FI (f+3/L)	Low	2471	7560
	Air Flow (ft³/h)	High	3177	-

<sup>\*</sup>Sound levels tested in accordance with EN 23741.



# **HEAT OUTPUTS**

#### **HYDRONIC MODELS**

Model	Fan Speed
KICKSPACE® 500	Normal
RICKSI ACL 500	Boost
KICKSPACE® 600	Normal
NICKSPACE® 600	Boost
KICKSPACE® 800	Normal
RICKSFACE 800	Boost
KICKSPACE® 80S	Normal
KICKSI ACE* 603	Boost
KICKSPACE® 80D	Normal
NICKSFACE* 60D	Boost

	Heat Outputs @ AT 50°C		Heat Outputs @ AT 30°C		Order Code	
Watts	Btu/h	Watts	Btu/h	Supplied		
896	3057	566	1930	White	3KICK500	
1166	3980	683	2331	vvnite	3KICK500	
1278	4361	729	2486	White	3KICK600	
1625	5545	939	3203	vvnite	3NICK600	
1707	5824	1077	3675	White	3KICK800	
2192	7478	1289	4397	vvnite	3NICK000	
755	2576	455	1552	White	3KICK80S	
876	2989	509	1737	vvnite	3NICK605	
1023	3490	624	2129	White	3KICK80D	
1169	3989	707	2412	vvnite	SKICKOUD	

#### LOW VOLTAGE HYDRONIC MODEL

KICKSPACE® 600-12V	Normal
	Boost

1278	4361	729	2486	White	3VICV40013V
1625	5545	939	3203		3KICK60012V

#### HYDRONIC-ELECTRIC MODEL

KICKCBV CE® EOO DITO*	Normal
KICKSPACE® 500 DUO*	Boost

835	2849	447	1527	White	SKICKEOODIIO
1083	3696	597	2037	vviite	3KICK500DUO

Heat outputs tested in accordance with BS 4856 Part 1. \*The unit will operate on either fan speed to provide 1kW of heating in electric mode.

Flow Rate: 340 ltr/h (75 gal/h)

#### Flow Rate Correction Factors:

455 ltr/h (100 gal/h) multiply output by 1.03 227 ltr/h (50 gal/h) multiply output by 0.96 113 ltr/h (25 gal/h) multiply output by 0.85

#### **ELECTRIC MODELS**

Model	Fan Speed
KICKSPACE® 500E	Normal
RICKSI ACE SOOL	Boost
	Normal
	Medium
KICKSPACE® 600E**	Boost
NICKSPACE 600E***	Normal
	Medium
	Boost

Heat Outputs		Grille Supplied	Order Code	
Watts	Btu/h			
1000	3400	White	3KICK500E	
2000	6800	vvnite	SKICKSOUE	
1000	3400			
2000	6800	White	3EKICKW	
3000	10200			
1000	3400			
2000 6800		Brushed Stainless Steel	3EKICKBS	
3000	10200			

\*\*600E Fascia grilles are an integral part of the product and cannot be removed. Please ensure you choose the required finish at time of ordering using the correct code.

### KICKSPACE® GRILLES

Colour	Order Code - KICKSPACE® Model							
	500	600 / 600-12V	800	500E / 500 DUO	80S	80D		
White	WG500	WG600	3WG800	EWG500	WG80S	WG80D		
Black	BLG500	BLG600	3BLG800	EBLG500	BLG80S	BLG80D		
Chrome	CG500	CG600	3CG800	ECG500	CG80S	CG80D		
Brushed Stainless Steel	BSG500	BSG600	3BSG800	EBSG500	BSG80S	BSG80D		

# **KICKSPACE® ACCESSORIES**

Product	Colour	Order Code
Remote Wall Switch	White	RCONTWH
	Brushed Stainless Steel	RCONTBS
Remote Thermostat	White	RCONTSTAT
Flexible Hoses (Pair)	-	FP